

# Investing with a Thematic Lens



Archie Foster Co-Head of Global Equities Citi Investment Management

Wietse Nijenhuis Senior Portfolio Manager Citi Investment Management

William Mann Senior Equity Portfolio Manager Citi Investment Management

## Introduction

Each year the Private Bank, in our annual Outlook, identifies Unstoppable Trends - multi-year phenomena that are changing the way nations work and live – that have the power to endure and outperform the cyclical economy. These include the Rise of Asia, highlighting the region's growing economic influence; and Increasing Longevity, which focuses on globally aging demographics.

The Unstoppable Trends tend to intersect with thematic investing in equities with exposure to multiple, powerful, long-term market and economic forces. In our view, the impact from bumps in the economic cycle can by mitigated by exposure to a diverse set of themes and sub-themes. And when COVID-19's challenging markets and economic conditions tested our assumption, many thematic investments outperformed the broad market.

In the context of themes and sub-themes, we believe that an active investment approach is key. An active bottom-up approach coupled with analysis of the business cycle can allow investors to take advantage of dislocations in lagging themes, while scaling back exposure to leading ones.

Having entered a new post-pandemic economic cycle, we are taking this opportunity to highlight some themes we find compelling in conjunction with the Private Bank's Unstoppable Trends to facilitate further discussion around thematic investing. We believe that long-term portfolio exposure to opportunities driven by these forces may offer resilient growth potential. We also must stress the importance of avoiding excessive portfolio exposure to businesses and sectors most likely to be impacted negatively by themes.





### THEMES

Demographics
Financial Evolution
Energy, Environment & Infrastructure
Global Consumerism
Technology Revolutions

# UNSTOPPABLE TRENDS

Increasing Longevity

Digitization: The age of hyper-connectivity is upon us

Greening the World

The Rise of Asia: Asian development in a "G2 world"

# Demographics

As hard as it is to admit, we are all getting older. Indeed, populations are aging rapidly in key markets around the world. This structural change is impacting health care, nutrition and medical technology, for a

Aging populations are driving healthcare spending in three key ways:

### INCREASED INCIDENCE OF CHRONIC CONDITIONS

80% of people over the age of 65 have at least one chronic condition, and 77% have at least two1

#### **INCREASED HEALTHCARE CONSUMPTION**

An 80 year old consumes six times the health care that is consumed by a 59 year old<sup>2</sup>

### **CATCH-UP POTENTIAL IN EMERGING MARKETS**

Health care spending in China and India, as a percentage of GDP, is very low by developed market standards, where double-digit percentages of GDP are typical

The origins of today's aging populations lie in decades-old patterns of improving life expectancy and deteriorating fertility. Life expectancy has been steadily rising since the late nineteenth century, which the United Nations forecasts to continue. At the same time, many societies have been producing progressively fewer children per family, reflecting profound social changes including urbanization, increased participation of women in the workforce, higher disposable incomes, and a decline in the institution of marriage itself.

Around the globe, there are almost one billion people aged 60 and above - more than at any other time in human history - and by 2050, more than two billion people will be over 60 years of age.3 And the 'very senior' population, the number of over-80s, is projected to more than triple, from 137 million to 425 million over the same period, concentrated in developed nations.4

Illness and chronic conditions become increasingly prevalent with advancing years. Aside from drugs, medical devices such as replacement hips and knees, and orthopedic fittings, are in greater demand as populations age. We also expect the surgical procedures associated with these and other treatments to be increasingly carried out with the assistance of robots. Both companies specializing in medical devices and medical robotics may thus have solid growth potential.

Innovative devices may also play an important role in treating and caring for aging populations. Wearable technologies - such as smart watches are already helping to give early warnings of health and fitness issues, as well as monitoring existing conditions and events. These include cardiovascular disorders, diabetes, epileptic fits, and falls suffered by the elderly in their homes. The potential benefits of wearable technologies for elderly users and for society as a whole are numerous. They can monitor for the correct and timely ingestion of medicines and allow for early identification of silent, but potentially fatal changes in patient function, including arrhythmias and pre-stroke brain activity. We see the wearables market as having significant growth potential.

<sup>&</sup>lt;sup>1</sup> National Council on Aging, Healthy Aging Facts, 2018 Fact Sheet

<sup>&</sup>lt;sup>2</sup> The Organization for Economic Co-operation and Development (OECD), OECD Statistics, 2018

<sup>&</sup>lt;sup>3</sup> United Nations, World Population Prospects, 2019

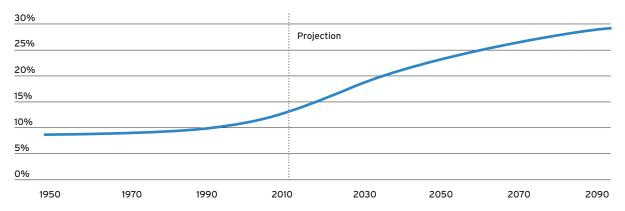
<sup>&</sup>lt;sup>4</sup> The Organization for Economic Co-operation and Development (OECD), OECD Statistics, 2018

### **UNSTOPPABLE TREND | INCREASING LONGEVITY**

Companies working to deliver innovative cancer treatments may offer an investment opportunity. One such therapy is based on immunology, harnessing a patient's own immune system to fight cancerous cells. It is already playing a role in saving or extending certain cancer patients' lives and could become the main way of addressing advanced cases of cancer, potentially becoming a \$35bn-a-year market.

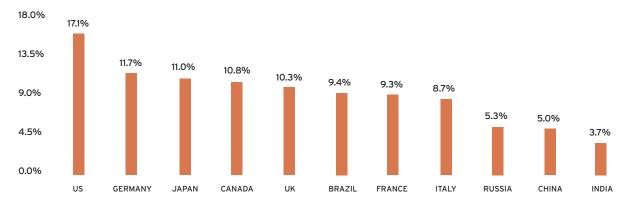
The next stage of immunotherapy's development may lie in refining today's treatments and combining them with others to seek greater effectiveness still. Furthermore, immunological treatments are likely to be useful in thwarting other age-related illnesses, such as dementia.

### WORLD POPULATION OVER 60, 2019



Source: United Nations, Department of Economic and Social Affairs, Population Division (2019). World Population Prospects 2019: Highlights (ST/ESA/SER.A/423). Accessed 6 January 2021. All forecasts are expressions of opinion and are subject to change without notice and are not intended to be a guarantee of future events.

### HEALTH EXPENDITURE AS A % OF GDP, 2019



Source: Organisation for Economic Co-operation and Development, Health Spending 2019. Accessed 15 October 2020. Figures reflect percentages from most recent observed year, 2017.

The health care sector is broader than the large cap pharmaceutical companies who seem to draw the ire of policymakers. The COVID-19 pandemic has underscored this, bringing innovative companies in areas such as vaccine developments into the limelight.

Innovation has the potential to be rewarded as it is needed to tackle the pressing issue of demographics and the resulting increase in serious diseases. While increased scrutiny on cost means that selectivity is increasingly important within pharma, companies with deep pipelines and a focus on the right therapeutic areas should benefit from the aging population.

#### OPPORTUNITIES WORTH A CLOSER LOOK

Personalized Medicine/Cancer Treatment: The push towards personalized medicine will benefit from increased biopharma spending (public and private) as well as the desire to improve patient outcomes (remove costs). Diagnostics such as liquid biopsies will continue to help physicians select the most appropriate treatment option based on the patient's genes and biomarkers. We are already seeing the benefits of personalized medicine across several therapeutic areas, particularly oncology.

Indeed, as one of the most important clinical advancements in cancer detection, liquid biopsy is estimated to be a \$30bn-\$130bn opportunity in the US alone in the years ahead.1 Fully 80% of new cancers occur after the age of 55 with over 25% of new cancer diagnoses coming from the 65 to 74 age group alone.2 We see opportunity on the therapeutic side as drug companies pursue new therapies like immuno-oncology and CAR-T therapy as well as on the diagnostic side as companies pursue better and less invasive testing to detect disease earlier in its progression. Also, immunotherapy has the potential to transform cancer into a chronic disease.

### Health Care Infrastructure/Pandemic

Preparedness: We have seen increased public and private health care/biopharma spending over the

last several years. However, the pandemic has shown that health care systems across the world are underresourced, particularly in diagnostic testing capacity. We believe diagnostic capex (and testing) will move higher in the years ahead.

Additionally, we believe there will be more government support for vaccine development and greater pressure to improve vaccination rates. Investors will start to see the impact immediately with higher flu vaccination rates. We believe that all vaccination rates (and pricing power) will broadly increase in the years ahead. Our preferred way to gain exposure to this sub-theme is through life sciences companies that assist in vaccine development and manufacture or companies that make vaccine packaging or provide transport (vs. the biopharma company itself).

Another aspect of health care infrastructure is telehealth. Virtual health care services have gained popularity in recent years. Stay-at-home orders and consumer fear of COVID exposure in physicians' offices accelerated and normalized their use, creating a need for new technologies and delivery models. Underpinning this theme is convenience, greater consumer confidence in the service, and widespread adoption by insurers. We expect to see continued strong growth due to the reduced costs and greater convenience for patients.

Remote Monitoring/Devices: The curtailing of traditional in-office medical appointments and procedures during the pandemic has led to increased use and need for remote monitoring using innovative devices. Wearable technologies - such as smart watches - are already helping to give early warnings of health and fitness issues, as well as monitoring existing conditions and events. These include cardiovascular disorders, diabetes, epileptic fits, and falls suffered by the elderly in their homes. We have long viewed the wearables market as having growth potential and our conviction has been strengthened by the pandemic.

As exciting are developments in non-wearable technology designed to improve patient outcomes as well as diagnosis rates, such as small, Al enabled "pills" that have the potential to detect certain disorders and cancers.

**Nutrition:** The increasing number of people living in towns and cities is expected to cause the demand for food to increase 60% by 2050¹, as urban dwellers are more reliant on processed food. While in some parts of the world changing consumer

preferences are leading to growing demand for healthier options (including plant-based diets), in other parts of the world consumption of processed foods is skyrocketing. The World Health Organization estimates that the number of diabetes cases soared to 422 million adults in 2014 from 108 million in 1980, a number that will continue to grow alongside lifestyle changes stemming from rapid urbanization and mechanized transport.<sup>2</sup>



<sup>&</sup>lt;sup>1</sup> World Economic Forum, Food Insecurity and Why It Matters, 18 January 2016

<sup>&</sup>lt;sup>2</sup> World Health Organization, Fact Sheet: Diabetes, 8 June 2020



# Energy, Environment and Infrastructure

Not so long ago, renewables were expensive and inconvenient, in many cases the technology was poor, and intense interest was limited to the environmentally hyper-focused. No longer. Many renewables are either already cheaper than fossil fuels or on track to become cheaper in the next few years and technology and battery storage have also drastically improved. Renewable energy now is not a lifestyle choice as much as it is an economic choice.

While traditional fossil fuels will still be around for some time, ultimately the sector faces a bleak future. As soon as 2050, renewable power could produce two-thirds of the world's electricity, the same proportion that fossil fuels produce today.1

Investors have not been slow to react. Energy equities have significantly underperformed the oil price, falling to the lowest market capitalization share (2% at the start of Q4 2020) on record.2 That is in spite of low oil prices and notable efforts to support the industry. The latter include crude oil production cuts by OPEC in the past two years and President Trump's efforts to repeal subsidies for renewable energy sources. Investors who wish to maintain energy exposure will increasingly need to invest in renewables.

Anecdotally, it seems that many investors have historically viewed renewables more as a reason to dislike traditional energy rather than as an alpha generating investment in its own right. This is starting to change.

The opportunity set is far larger than merely solar or wind turbine companies. Indeed, this theme spans companies across the risk spectrum, not only in

terms of types of energy (wind, solar, hydro), but also upstream, downstream, and related investments. Utility companies, component manufacturers, leaders in recycling technology, battery producers, sustainable farming or electric vehicles all fall into scope.

What is clear already is that renewable energy will change the world. Nevertheless, uncertainties remain and the space is still relatively new. How well will certain companies weather a full economic cycle? Another issue is competition, especially from markets such as China. While this has helped to lower consumer costs for things such as solar panels, it has also eaten into profit margins. Investing in a broad array of different exposures is very likely to be the best way for investors to navigate the space.

The other consideration is government policies, which are largely responsible for narrowing the gap between renewables and fossil fuels. Regulation, subsidies and International climate accords meaningfully impact the returns investors in the space can achieve. The phasing out of many of these incentives as the industry matures represents a headwind in certain areas.

Having said so, the COVID pandemic has scope to benefit the space along the thinking of "building back better." Massive stimulus packages around world are aimed at boosting aggregate demand, but in many cases are also creating the opportunity to increase allocation to renewable projects. Even Germany - long renowned for its rigid fiscal discipline - is now loosening its spending policies, with a focus upon renewables investment. While in the US the case for investing in renewables is strong longer term, clearly investors need to have different short- and medium-term return expectations under a Republican or Democratic congress.

### UNSTOPPABLE TREND | GREENING THE WORLD

To understand how bad it might get for oil, US petroleum production has more than doubled in the last ten years. However, an investor who avoided the sector entirely would have outperformed someone who invested in the broader market including energy.

# HISTORICALLY THE WORLD OF MOBILITY HAS BEEN DISTINCT FROM THAT OF POWER AND HEAT, THIS IS CHANGING



Historically, (while clearly all are energy) the worlds of 'energy' and 'mobility' have been seen as essentially separate – power being driven by coal, gas, and increasingly renewable sources, and transport being essentially an oil-based market – and never the twain shall meet. The exciting new area of energy storage will bring these two worlds crashing together, and the ramifications of those tectonic plates grating on each other will be profound.

The reason? Energy is now 'fungible'. Rather than having a unit of demand, and the nature of that demand (e.g. heat, light, movement) largely dictating where that energy would come from, we foresee us moving to a world where we simply demand a unit of energy. This unit of energy is supply agnostic with economics, as well as a whole host of other considerations, not least emissions, dictating where that energy will come from. With fungibility of supply will come enormous shifts in the energy industry, on top of those already experienced via renewables and shale.

Moreover, this shift to a demand-led energy model will potentially see the rise of 'Energy as a Service' (EaaS) over the longer term. In the same way the telecoms industry has evolved from a 'per minute' charge to a monthly connection charge for all telecommunication (and media) services, will the energy sector do the same? Will we outsource the provision of all of our energy needs to someone else for a fixed charge, be they mobility, power, or heat-based, only paying extra for 'premium' services? This might make more sense as storage becomes more prevalent.

Citi GPS: Global Perspectives & Solutions, Energy Darwinism III, September 2019

#### OPPORTUNITIES WORTH A CLOSER LOOK

**Efficiency:** Infrastructure investment is required to achieve greater energy efficiency (e.g., the need to build wind turbines, liquefied natural gas plants, fueling stations and related transportation). Investments in global energy infrastructure are expected to be worth \$37 trillion by 2035.1 However the needed infrastructure investment only starts with the energy sector. For instance, buildings are a significant source of CO<sub>2</sub> and as such we see a significant need for spending on modernizing existing buildings, particularly in developed markets.

Hydrogen: The alternative fuel has been touted multiples times as the future of energy, but failed on each occasion to take off. However, supportive government policies, notably from the EU with a target for 80 Gigawatts of electrolyzer capacity by 2030, suggests broader support this time around. Prices are expected to continue falling in the coming years as scale grows and efficiency gains are achieved. The combination of government support, greater efficiency and improving economics has historically been prerequisites for new sources of energy to gain market share.

Water: Global demand for water is expected nearly to double over the next 15 years; access to clean water may be an increasing challenge

**Alternatives:** Recycling, water treatment



# Financial Evolution

In previous eras, high barriers to entry meant that financial services were relatively well insulated from disruptive technological forces. When the dotcom era tested those barriers, traditional banks emerged relatively unscathed – only a handful of disruptors from that time remain. They almost certainly won't this time as the financial services industry now faces its first bout of genuine, sustained disruption from financial technology (or "fintech") companies. This shift has been helped by the convergence of disparate factors:

- Greater availability of funding from well-resourced sovereign funds and venture capitalists
- Greater government and regulatory support for innovation
- Demographics, with millennial consumers more open to non-traditional banking services
- Smartphone connectivity that opens access to banking to people who have never had a traditional bank account

Early on, fintech companies largely served to plug gaps in the market. For example, by focusing on new activities such as peer-to-peer lending, refinancing student debt or the improving customer experience at the point of sale. For incumbents, therefore, this was more of a case of opportunities foregone, rather than actual profits lost.

This does not mean that incumbents can sleep easy. It is important to remember that disruption typically progresses through stages. Initially, disruptors eat into industry growth by targeting new market segments, while coexisting with incumbents. Having achieved a certain scale and established their reputation, they eventually start competing head-to-head for the incumbent's core business revenues.

It is important to note, as well, that fintech companies are not solely payments companies or

peer-to-peer lenders. The fintech space is made up of a broad ecosystem of companies, each specializing in a niche, be it wealth management, insurtech or regtech (the use of technology in the insurance industry and regulatory processes, respectively).

Another fintech sub-category is companies that work with banks and asset managers to modernize their aging IT infrastructure. Banks have several pain points that act as drags on profitability (something also not helped by rock-bottom interest rates). Outdated systems create frustrations for customers, especially relative to new entrants with lower cost bases and shiny new apps, not to mention potential issues on the regulatory or compliance fronts.

Shifting to a more modern core banking platform, for example by purchasing packaged software from a third-party provider, helps companies more effectively harvest and analyze customer data, which in turn can be used to cross-sell products, improve the customer experience and save on other costs. We view the upgrading of financial systems as a necessity if financial services investors are to successfully execute a digital strategy that successfully competes with disruptive new entrants. The services provided by financial software and service providers are essential in this transformation.

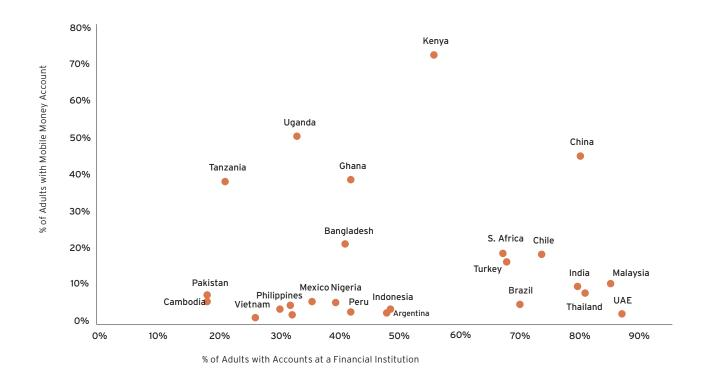
It can therefore be argued that the relationship between fintech and traditional incumbents is not always that of predator and prey. Many fintech firms actually seek partnerships with incumbents. Each has what the other wants: the new entrants need customers and data, while incumbents require innovative technologies and cultural change.

Indeed, there are also benefits to incumbents insofar that new technologies could sweep away the need for many customer-facing staff in banks and call centers, as well as many back office personnel such as payment processors and compliance officers. Workforce reductions could lead to savings.

Over the last decade, fintech firm revenues have grown at an annualized rate of 12.1%; by comparison, S&P 500 companies overall have seen revenue growth of 4.2%.¹ It is our expectation that fintech will continue to experience growth now that this industry has reached a tipping point.

Not only is traditional banking being challenged by new, tech savvy entrants, but globally the threat is also growing from established tech giants because of large and captive user bases, low on-line acquisition costs, big data consumer insights, and internet banking licenses. Investors should consider exposure to fintech companies not only via pure plays, but also through leading tech platforms across the globe.

#### MOBILE MONEY USAGE VERSUS BANK ACCOUNT PENETRATION



Source: World Bank Findex, 2017

### UNSTOPPABLE TREND | DIGITIZATION: THE AGE OF HYPER-CONNECTIVITY IS UPON US

In countries that lack the Western world's regulatory and governmental barriers, entire new financial ecosystems have been built with such speed and success that the term 'bank' may have little meaning to many local consumers. Across China and Africa, payments are predominantly digital. And we are now seeing those same technologies entering the developed market mainstream.

## Global Consumerism

A profound shift in the composition of the global population is underway. By the end of the decade, it is expected that 5.3 billion people will belong to the global middle class, representing an additional 2 billion people compared to today; by 2030, over 70% of China's population could be middle class.<sup>1</sup>

We believe this shift will have profound implications across both local and global economies as this emerging middle class' discretionary spending impacts demand. The collective increase in spending power from this rapidly expanding segment of the population is expected to grow from \$37 trillion in 2017 to \$64 trillion in 2030.

This upcoming middle class has certain commonalities: it is young, urban, and mostly Asian. In fact, China and India are expected to account for two-thirds of the global middle class population.<sup>2</sup> We expect this increased spending to flow through to household products (uptrading), food (dietary changes, increased indulgences and snacking), consumer durables (purchases of motorcycles, small cars, air conditioners, televisions, etc.), leisure (sports, gaming, music, movies and travel), increased insurance adoption and health care (via over-the-counter and prescribed medication).

Increased technology adoption will play an important role too, not only as an investible area of its own, but also for how it accelerates other themes such as financial inclusion, shopping habits and health care to name a few. Globally, not only is consumption growing at a rapid pace, but the

manner of consumption is also shifting to online. Global e-commerce sales have grown sharply over the last decade, but still remain relatively small as a share of overall retail sales. In 2019 e-commerce was 14.1% of total global retail sales and is expected to grow to 22% by 2023, this compares to 7.4% just four years earlier.<sup>2</sup>

Growing e-commerce sales are a function of the increased adoption rate and higher demand for technology, the decline in the cost of smartphones, and the increase in the availability of affordable and free Wi-Fi.

Many other investible areas linked to consumerism that we view as long term trends are the rise of e-sports and online gambling. Viewership of e-sports is currently on par with American football and is expected to grow 14-15% per year. Related to sports, we expect strong growth in online sports betting globally, including in the United States. Many governments and states likely view this as an attractive source of tax revenue, particularly as COVID-19 spending has seen fiscal balances deteriorate.

One aspect of health care is particularly closely linked to changes in consumer behavior. Diabetes is more of a consumerism issue than anything else. The World Health Organization estimates that the number of diabetes cases soared to 422 million adults in 2014 from 108 million in 1980, a number that will continue to grow alongside lifestyle changes stemming from rapid urbanization, mechanized transport, and increased consumption of processed foods.

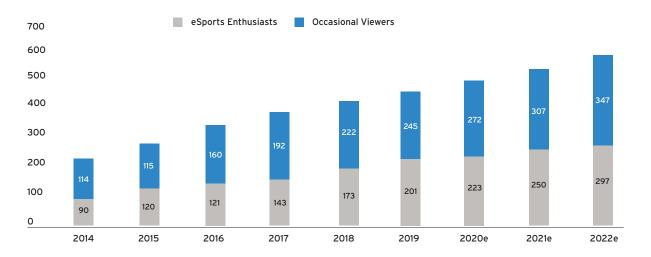
<sup>&</sup>lt;sup>1</sup> European Commission, Knowledge for Policy: Growing Consumption

<sup>&</sup>lt;sup>2</sup> Shopify, Industry Insights and Trends What is the Future of Ecommerce?, 30 January 2020

### UNSTOPPABLE TREND | RISE OF ASIA: ASIAN DEVELOPMENT IN A "G2 WORLD"

Investors generally remain underexposed to the region's attractive growth potential. EM Asia is the only region to have consistently grown its share of world output over the past four decades. In 1980, it contributed less than a tenth of output, compared to almost one-third today. In terms of the middle class population worldwide, almost 90% of the growth over this period (from 2018 - 2030) is forecast to occur in Asia.<sup>5</sup>

#### GROWTH OF eSPORTS AUDIENCE, IN MILLIONS



Source: Newzoo, Citi GPS Report, Disruptive Innovations VI: Ten More Things to Stop and Think About, August 2018

<sup>&</sup>lt;sup>5</sup> Shopify, Industry Insights and Trends What is the Future of Ecommerce?, 30 January 2020



# Technology Revolutions

The benefits of digital disruption to customers are all around us. The ways we make purchases, send payments and borrow money, communicate with each other, and enjoy entertainment have been revolutionized. In the workplace, a growing number of straightforward and sophisticated tasks - from shifting boxes to life-saving medical procedures - are now undertaken partly or wholly by intelligent machines. In manufacturing, the way goods are made and even the supply chain for materials is being permanently altered. Here we can point to automation and robotics. Not only are these trends unstoppable in our view, but they have accelerated as a result of the COVID-19 pandemic.

Since the advent of the internet, the world has become increasingly digital. We believe that an inflection point in the pace of digital change is near, driven primarily by two factors:

- Decline in the cost, paired with the increase in functionality, of semiconductors, sensors, and software
- Imminent deployment of 5G wireless networks

We believe that the combination of these developments is poised to unleash an explosion of connectivity that will create vast amounts of data (doubling every 2-3 years) to be both analyzed and exploited.

As the cost of semiconductors and sensors have declined while their power has increased, we have witnessed greater usage across products and markets. It now makes business sense to embed semiconductors and sensors into non-traditional technology products (watches, light switches, ovens, baby clothes, roadways, etc.), which we believe will lead to a truly connected economy.

The term "connected device" is no longer limited to a smartphone or PC: the connected device will soon be almost everything from appliances to clothing to cars. Because of this, we believe that the number of connected devices worldwide should grow from 18 billion today to 35 billion by 2025 and to 1 trillion by 2035. All of these devices will create more data to be analyzed, with the intent of improving outcomes and increasing efficiency.

5G networks, expected to begin use this year, promise to provide networks which are 10x faster and much more reliable (low latency) than what is currently in use. The combination of high speed and low downtime should allow increased industrial, urban, and household functions to be reliably connected and automated. 5G holds the promise of a ubiquitous, connected world and has the potential to enable the next step change in both the digitalization of business and the home, as well as the coming evolution of mobility. Today, only 1% of all data collected is analyzed; this is expected to

### UNSTOPPABLE TREND | DIGITIZATION: THE AGE OF HYPER-CONNECTIVITY IS UPON US

A pressure point in US-China relations is the rising potential for Chinese firms to dominate the rollout of communications technology and standards, particularly 5G. A race is taking place to see who will provide the winning 5G standards, or perhaps there will be two standards, one for the 'East' and one for the 'West.' Whichever the case, the real winners will likely be the best application providers for consumer and business broadband content.

rise to 37%³ in the coming years as better networks and more robust software allows for near real-time analysis.

We believe that this will lead to a virtuous cycle of efficiency improvements across many areas of the economy, helping to boost productivity and combat the negative consequences of the aging population in most areas of the world.

At the risk of sounding hyperbolic, we believe the combination of 5G and ubiquitous technology will change everything, with far ranging implications for factories, cities, education, logistics, homes, and health care to name a few broad areas.

However, while it is tempting to focus attention on the end-product side of digitalization (robots, autonomous cars, "smart" consumer products, drones, etc.) we would caution that it is still early in the adoption/development cycle for many of these products.

We suggest investors focus on the "guts" behind these products - what components make all of them work. A robot on a factory floor is nothing but a hunk of metal without the semiconductors, sensors, and software attached that allow it to perform precise functions and learn as it goes. A "smart" home speaker is just a speaker without the semiconductors and software that can translate analog to digital and back again so that users can order pizza without getting off their couch (leading of course to an additional focus on health and wellness).

We also suggest looking more closely at companies providing 5G wireless infrastructure and services due to this technology's important role as a driver of change. These include telecom hardware and software, tower companies, and service providers.



#### OPPORTUNITIES WORTH A CLOSER LOOK

Cyber Security: According to the World Economic Forum, cyberattacks are the second biggest challenge for executives globally and the most important for European and North American businesses for the second year in a row.<sup>4</sup> Investment and spending on cybersecurity is estimated to be running around \$124bn a year in 2020, according to research firm Gartner, up from \$121bn in 2018.<sup>5</sup>

Mobility: The number of connected devices is expected to increase to 500 billion in 2030<sup>6</sup>

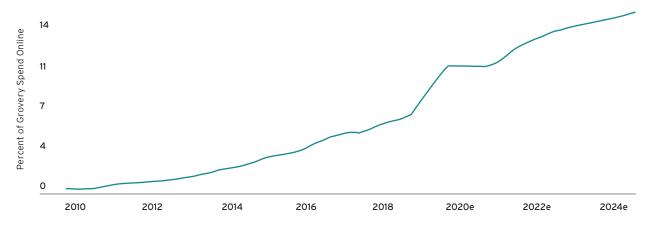
Connected Cars: The US urban robo-taxi market could exceed \$350B and the market for tier-1 suppliers in advanced driver-assistance systems and autonomous vehicles could rise to >\$100B by 2030 (from \$5-6B in 2018)<sup>7</sup>

Artificial Intelligence and Virtual Reality: The Artificial Intelligence and Virtual Reality (AI/VR) market could grow to \$2.16 trillion by 2035 as technology is adopted across industries<sup>8</sup>

Factories of the Future: We expect that the need for efficiency will drive companies to greatly increase the number of robots in fulfillment centers

#### PROPORTION OF GROCERY SPEND MADE ONLINE IN THE US

Online Grocery Spending Growing From a Low Base



Source: GlobalData, Global and Regional Food and Grocery Retailing to 2022, May 2019. Accessed 6 January 2021.

<sup>&</sup>lt;sup>4</sup> World Economic Forum, Global Risks Initiative, Regional Risks for Doing Business 2019, 1 October 2019; accessed 30 September, 2020

<sup>&</sup>lt;sup>5</sup> Gartner, Forecast: Information Security and Risk Management, Worldwide, 2018-2024, 1Q20 Update, 17 June 2020;

<sup>&</sup>lt;sup>6</sup> IBM, An Enterprise Scale of IoT Platform: Watson, IBM Internet of Things blog post, 21 February 2017; accessed 30 September 2020

 $<sup>^7</sup>$  Citi Global Perspectives and Solutions, Car of the Future v4.0: The Race for the Future of Networked Mobility, January 2019

<sup>&</sup>lt;sup>8</sup> Citi Global Perspectives and Solutions, Are You Sure It Isn't Real, 19 October 2016

Through the advent of 5G we are able to take advantage of inextricably linked technologies such as "edge computing" which seeks to reduce latency by bringing data processing capabilities closer to the end user. While enterprises have previously taken advantage of cloud computing from centralized storage at data centers, the need for real-time analytics across the Internet of Things (IoT) - physical objects connected to the internet through sensors and other technologies--will require moving intelligence to the edge of the network, where latency-sensitive applications can operate most efficiently. That makes edge computing a crucial element for use cases such as telehealth, cloud gaming, video surveillance, and manufacturing process optimization.

While these technologies are in the early innings, it's not too early, in our view, to invest in select communication infrastructure and equipment businesses that contribute to this critical layer in the digital ecosystem between applications and the cloud. As mission-critical applications come to fruition over the next decade, we believe low-latency needs will require computing resources to move closer to the edge and help businesses improve infrastructure utilization, reap bandwidth cost savings, and strengthen data security.

Additionally, a key risk to growing connectivity is that the more connected devices that exist, the more potential access points bad actors have to infiltrate the network. We therefore believe that investing in cybersecurity companies could be essential to address these risks.

FOR MORE INFORMATION ABOUT THEMATIC INVESTING, PLEASE CONTACT YOUR PRIVATE BANKER OR FINANCIAL PROFESSIONAL.

AT CITI PRIVATE BANK, WE ARE COMMITTED TO MEETING THE GROWING NEEDS OF OUR CLIENTS WHO SEEK TO INVEST IN AN ENVIRONMENTALLY RESPONSIBLE, SOCIALLY SENSITIVE, AND PROFITABLE WAY.

For Illustrative purposes only, the mention of the aforementioned companies are not a solicitation or recommendation to buy or sell any securities.

Where this presentation shows information coming from Citi Research (CR), please refer to the "Citi Research" section within In View Insight (https://citiprivatebankinview. com) for Citi Research detail, including individual research reports. If you are unable to access any of the provided links, please contact your Private Banker to obtain hard copies of the aforementioned reports in their entirety.

At Citi Private Bank, we are committed to meeting the growing needs of our clients who seek to invest in an environmentally responsible, socially sensitive, and profitable way.

### Important Information

In any instance where distribution of this communication ("Communication") is subject to the rules of the U.S. Commodity Futures Trading Commission ("CFTC"), this communication constitutes an invitation to consider entering into a derivatives transaction under U.S. CFTC Regulations §§ 1.71 and 23.605, where applicable, but is not a binding offer to buy/sell any financial instrument.

This Communication is prepared by Citi Private Bank ("CPB"), a business of Citigroup, Inc. ("Citigroup"), which provides its clients access to a broad array of products and services available through Citigroup, its bank and non-bank affiliates worldwide (collectively, "Citi"). Not all products and services are provided by all affiliates, or are available at all locations.

CPB personnel are not research analysts, and the information in this Communication is not intended to constitute "research", as that term is defined by applicable regulations. Unless otherwise indicated, any reference to a research report or research recommendation is not intended to represent the whole report and is not in itself considered a recommendation or research report.

This Communication is provided for information and discussion purposes only, at the recipient's request. The recipient should notify CPB immediately should it at any time wish to cease being provided with such information. Unless otherwise indicated, (i) it does not constitute an offer or recommendation to purchase or sell any security, financial instrument or other product or service, or to attract any funding or deposits, and (ii) it does not constitute a solicitation if it is not subject to the rules of the CFTC (but see discussion above regarding communication subject to CFTC rules) and (iii) it is not intended as an official confirmation of any transaction.

Unless otherwise expressly indicated, this Communication does not take into account the investment objectives, risk profile or financial situation of any particular person and as such, investments mentioned in this document may not be suitable for all investors. Citi is not acting as an investment or other advisor, fiduciary or agent.

The information contained herein is not intended to be an exhaustive discussion of the strategies or concepts mentioned herein or tax or legal advice. Recipients of this Communication should obtain advice based on their own individual circumstances from their own tax, financial, legal and other advisors about the risks and merits of any transaction before making an investment decision, and only make such decisions on the basis of their own objectives, experience, risk profile and resources. The information contained in this Communication is based on generally available information and, although obtained from sources believed by Citi to be reliable, its accuracy and completeness cannot be assured, and such information may be incomplete or condensed. Any assumptions or information contained in this Communication constitute a judgment only as of the date of this document or on any specified dates and is subject to change without notice. Insofar as this Communication may contain historical and forward looking information, past performance is neither a guarantee nor an indication of future results, and future results may not meet expectations due to a variety of economic, market and other factors. Further, any projections of potential risk or return are illustrative and should not be taken as limitations of the maximum possible loss or gain. Any prices, values or estimates provided in this Communication (other than those that are identified as being historical) are indicative only, may change without notice and do not represent firm quotes as to either price or size, nor reflect the value Citi may assign a security in its inventory. Forward looking information does not indicate a level at which Citi is prepared to do a trade and may not account for all relevant assumptions and future conditions. Actual conditions may vary substantially from estimates which could have a negative impact on the value of an instrument.

Views, opinions and estimates expressed herein may differ from the opinions expressed by other Citi businesses or affiliates, and are not intended to be a forecast of future events, a guarantee of future results, or investment advice, and are subject to change without notice based on market and other conditions. Citi is under no duty to update this document and accepts no liability for any loss (whether direct, indirect or consequential) that may arise from any use of the information contained in or derived from this Communication.

Investments in financial instruments or other products carry significant risk, including the possible loss of the principal amount invested. Financial instruments or other products denominated in a foreign currency are subject to exchange rate fluctuations, which may have an adverse effect on the price or value of an investment in such products. This Communication does not purport to identify all risks or material considerations which may be associated with entering into any transaction.

Citi often acts as an issuer of financial instruments and other products, acts as a market maker and trades as principal in many different financial instruments and other products, and can be expected to perform or seek to perform investment banking and other services for the issuer of such financial instruments or other products. The author of this Communication may have discussed the information contained therein with others within or outside Citi, and the author and/or such other Citi personnel may have already acted on the basis of this information (including by trading for Citi's proprietary accounts or communicating the information contained herein to other customers of Citi). Citi, Citi's personnel (including those with whom the author may have consulted in the preparation Global of this communication), and other customers of Citi may be long or short the financial instruments or other products referred to in this Communication, may have acquired such positions at prices and market conditions that are no longer available, and may have interests different from or adverse to your interests.

Citi and its employees are not in the business of providing, and do not provide, tax or legal advice to any taxpayer outside Citi. Any statement in this Communication regarding tax matters is not intended or written to be used, and cannot be used or relied upon, by any taxpayer for the purpose of avoiding tax penalties. Any such taxpayer should seek advice based on the taxpayer's particular circumstances from an independent tax advisor.

This Communication is for the sole and exclusive use of the intended recipients, and may contain information proprietary to Citi which may not be reproduced or circulated in whole or in part without Citi's prior consent. The manner of circulation and distribution may be restricted by law or regulation in certain countries. Persons who come into possession of this document are required to inform themselves of, and to observe such restrictions. Citi accepts no liability whatsoever for the actions of third parties in this respect. Any unauthorized use, duplication, or disclosure of this document is prohibited by law and may result in prosecution.

Other businesses within Citigroup Inc. and affiliates of Citigroup Inc. may give advice, make recommendations, and take action in the interest of their clients, or for their own accounts, that may differ from the views expressed in this document. All expressions of opinion are current as of the date of this document and are subject to change without notice. Citigroup Inc. is not obligated to provide updates or changes to the information contained in this document.

The expressions of opinion are not intended to be a forecast of future events or a guarantee of future results. Past performance is not a guarantee of future results. Real results may vary.

Although information in this document has been obtained from sources believed to be reliable, Citigroup Inc. and its affiliates do not guarantee its

accuracy or completeness and accept no liability for any direct or consequential losses arising from its use. Throughout this publication where charts indicate that a third party (parties) is the source, please note that the attributed may refer to the raw data received from such parties. No part of this document may be copied, photocopied or duplicated in any form or by any means, or distributed to any person that is not an employee, officer, director, or authorized agent of the recipient without Citigroup Inc.'s prior written consent.

Bonds are affected by a number of risks, including fluctuations in interest rates, credit risk and prepayment risk. In general, as prevailing interest rates rise, fixed income securities prices will fall. Bonds face credit risk if a decline in an issuer's credit rating, or creditworthiness, causes a bond's price to decline. High yield bonds are subject to additional risks such as increased risk of default and greater volatility because of the lower credit quality of the issues. Finally, bonds can be subject to prepayment risk. When interest rates fall, an issuer may choose to borrow money at a lower interest rate, while paying off its previously issued bonds. As a consequence, underlying bonds will lose the interest payments from the investment and will be forced to reinvest in a market where prevailing interest rates are lower than when the initial investment was made.

Asset allocation does not assure a profit or protect against a loss in declining financial markets.

The indexes are unmanaged. An investor cannot invest directly in an index. They are shown for illustrative purposes only and do not represent the performance of any specific investment. Index returns do not include any expenses, fees or sales charges, which would lower performance. Past performance is no guarantee of future results.

International investing entails greater risk, as well as greater potential rewards compared to US investing. These risks include political and economic uncertainties of foreign countries as well as the risk of currency fluctuations. These risks are magnified in countries with emerging markets, since these countries may have relatively unstable governments and less established markets and economics.

Investing in smaller companies involves greater risks not associated with investing in more established companies, such as business risk, significant stock price fluctuations and illiquidity.

Factors affecting commodities generally, index components composed of futures contracts on nickel or copper, which are industrial metals, may be subject to a number of additional factor's specific to industrial metals that might cause price volatility. These include changes in the level of industrial activity using industrial metals (including the availability of substitutes such as manmade or synthetic substitutes); disruptions in the supply chain, from mining to storage to smelting or refining; adjustments to inventory; variations in production costs, including storage, labor and energy costs; costs associated with regulatory compliance, including environmental regulations; and changes in industrial, government and consumer demand, both in individual consuming nations and internationally. Index components concentrated in futures contracts on agricultural products, including grains, may be subject to a number of additional factors specific to agricultural products that might cause price volatility. These include weather conditions, including floods, drought and freezing conditions; changes in government policies; planting decisions; and changes in demand for agricultural products, both with end users and as inputs into various industries.

The information contained herein is not intended to be an exhaustive discussion of the strategies or concepts mentioned herein or tax or legal advice. Readers interested in the strategies or concepts should consult their tax, legal, or other advisors, as appropriate.

Diversification does not guarantee a profit or protect against loss. Different asset classes present different risks.

Citi Private Bank is a business of Citigroup Inc. ("Citigroup"), which provides its clients access to a broad array of products and services available through bank and non-bank affiliates of Citigroup. Not all products and services are provided by all affiliates or are available at all locations. In the U.S., investment products and services are provided by Citigroup Global Markets Inc. ("CGMI"), member FINRA and SIPC, and also Citi Private Advisory, LLC ("Citi Advisory"), member FINRA and SIPC. CGMI accounts are carried by Pershing LLC, member FINRA, NYSE, SIPC. CGMI, Citi Advisory and Citibank, N.A. are affiliated companies under the common control of Citigroup.

Outside the U.S., investment products and services are provided by other Citigroup affiliates. Investment Management services (including portfolio management) are available through CGMI, Citi Advisory, Citibank, N.A. and other affiliated advisory businesses.

Citigroup and its affiliates do not provide tax or legal advice. To the extent that this material or any attachment concerns tax matters, it is not intended to be used and cannot be used by a taxpayer for the purpose of avoiding penalties that may be imposed by law. Any such taxpayer should seek advice based on the taxpayer's particular circumstances from an independent tax advisor.

Investments mentioned in this document may not be suitable for all investors. Before making any investment, each investor should carefully consider the risks associated with the investment and make a determination based upon the investor's own particular circumstances, that the investment is consistent with the investor's investment objectives.

This presentation is intended solely for the use of Citigroup and the client or prospective client to whom it has been delivered. It is not to be reproduced or distributed to any other person except to the client's professional advisers. While some information used in this document may have been obtained from sources believed to be reliable, Citigroup and its affiliates do not guarantee its accuracy or completeness and thus accept no liability for any direct or consequential losses arising from its use.

In Canada, Citi Private Bank is a division of Citibank Canada, a Schedule II Canadian chartered bank. References herein to Citi Private Bank and its activities in Canada relate solely to Citibank Canada and do not refer to any affiliates or subsidiaries of Citibank Canada operating in Canada. Certain investment products are made available through Citibank Canada Investment Funds Limited ("CCIFL"), a wholly owned subsidiary of Citibank Canada. Investment Products are subject to investment risk, including possible loss of principal amount invested. Investment Products are not insured by the CDIC, FDIC or depository insurance regime of any jurisdiction and are not guaranteed by Citigroup or any affiliate thereof.

This document is for information purposes only and does not constitute an offer to sell or a solicitation of an offer to buy any securities to any person in any jurisdiction. Any investment in any securities described in this document will be made solely on the basis of an offering memorandum. Accordingly, this document should not form the basis of, and should not be relied upon in connection with, any subsequent investment in these securities.

To the extent that any statements are made in this document in relation to the products referred to herein, they are qualified in their entirety by the terms of the offering memorandum and other related documents pertaining thereto. The information set out herein may be subject to updating, completion, revision, verification and amendment and such information may change materially. Prospective investors should carefully review the offering memorandum and other related documents before making a decision to invest.

No express or implied representations are made regarding these products, including without limitation, no representations are made concerning investment results or any legal, accounting, regulatory or tax treatment of an investment in any jurisdiction that might be relevant to a recipient of this document. In particular, this document has not been customized for Canadian investors and an investment in the products may have investment considerations and risks that could have a significant effect on a Canadian investor. In making any eventual investment decision, potential investors are advised to seek independent professional advice to understand all attendant considerations and risks attached to these securities.

Citigroup, its affiliates and any of the officers, directors, employees, representatives or agents shall not be held liable for any direct, indirect, incidental, special, or consequential damages, including loss of profits, arising out of the use of information contained herein, including through errors whether caused by negligence or otherwise. Notwithstanding anything to the contrary, you hereby agree that neither Citigroup nor any of its affiliates make any statement or representation, express or implied, as to Canadian tax matters in respect of the transaction, whether in connection with any presentation of the transaction, your consideration of the transaction, any discussion in respect of the transaction or otherwise or at any time, and nothing in these materials constitutes or should be considered to constitute such as statement or representation as to any Canadian tax matters in respect of the transaction.

Using borrowed money to finance the purchase of securities involves greater risk than a purchase using cash resources only. If you borrow money to purchase securities, your responsibility to repay the loan and pay interest as required by its terms remains the same even if the value of the securities purchased declines.

CCIFL is not currently a member, and does not intend to become a member of the Mutual Fund Dealers Association of Canada ("MFDA"); consequently, clients of CCIFL will not have available to them investor protection benefits that would otherwise derive from membership of CCIFL in the MFDA, including coverage under any investor protection plan for clients of members of the MFDA.

Citibank, N.A., Hong Kong/ Singapore organised under the laws of U.S.A. with limited liability. This document is distributed in Hong Kong by Citi Private Bank operating through Citibank N.A., Hong Kong Branch, which is registered in Hong Kong with the Securities and Futures Commission for Type 1 (dealing in securities), Type 4 (advising on securities), Type 6 (advising on corporate finance) and Type 9 (asset management) regulated activities with CE No: (AAP937) or in Singapore by Citi Private Bank operating through Citibank, N.A., Singapore Branch which is regulated by the Monetary Authority of Singapore. Any questions in connection with the contents in this document should be directed to registered or licensed representatives of the relevant aforementioned entity. Any mandate will be entered into only with Citibank, N.A., Hong Kong Branch and/or Citibank, N.A. Singapore Branch, as applicable. Citibank, N.A., Hong Kong Branch or Citibank, N.A., Singapore Branch may sub—delegate all or part of its mandate to another Citigroup affiliate or other branch of Citibank, N.A. Any references to named portfolio managers are for your information only. This document shall not be construed to be an offer to enter into any portfolio management mandate with any other Citigroup affiliate or other branch of Citibank, N.A. and, at no time will any other Citigroup affiliate enter into a mandate relating to the above portfolio with you.

Citibank, N.A. is incorporated in the United States of America and its principal regulators are the US Office of the Comptroller of Currency and Federal Reserve under US laws, which differ from Australian laws. Citibank, N.A. does not hold an Australian Financial Services Licence under the Corporations Act 2001 as it enjoys the benefit of an exemption under ASIC Class Order CO 03/1101 (remade as ASIC Corporations (Repeal and Transitional) Instrument 2016/396 and extended by ASIC Corporations (Amendment) Instrument 2020/200).

In the United Arab Emirates and Bahrain Citi Private Bank operates as part of Citibank NA.

In South Africa, Financial Services Provider FSP 30513.

Citibank N.A., London Branch (registered branch number BR001018), Citigroup Centre, Canada Square, Canary Wharf, London, E14 5LB, is authorised and regulated by the Office of the Comptroller of the Currency (USA) and authorised by the Prudential Regulation Authority. Subject to regulation by the Financial Conduct Authority and limited regulation by the Prudential Regulation Authority. Details about the extent of our regulation by the Prudential Regulation Authority are available from us on request. The contact number for Citibank N.A., London Branch is +44 (0)20 7508 8000.

Citibank Europe plc (UK Branch), is a branch of Citibank Europe plc, which is authorised by the European Central Bank and regulated by the Central Bank of Ireland and the European Central Bank (reference number is C26553). Citibank Europe plc (UK Branch) is also authorised by the Prudential Regulation Authority and with deemed variation of permission. Citibank Europe plc (UK Branch) is subject to regulation by the Financial Conduct Authority and limited regulation by the Prudential Regulation Authority. Details of the temporary permissions regime, which allows EEA based firms to operate in the UK for a limited period while seeking full authorisation, are available on the FCA's website. Citibank Europe plc (UK Branch) is registered as a branch in the register of companies for England and Wales with registered branch number BR017844. Its registered address is Citigroup Centre, Canada Square, Canary Wharf, London E14 5LB. VAT No.: GB 429 6256 29. Citibank Europe plc is registered in Ireland with number 132781, with its registered office at 1 North Wall Quay, Dublin 1. Citibank Europe plc is regulated by the Central Bank of Ireland. Ultimately owned by Citigroup Inc., New York, USA.

Citibank Europe plc, Luxembourg Branch is a branch of Citibank Europe plc with trade and companies register number B 200204. It is authorised in Luxembourg and supervised by the Commission de Surveillance du Secteur Financier. It appears on the Commission de Surveillance du Secteur Financier register with company number B00000395. Its business office is at 31, Z.A. Bourmicht, 8070 Bertrange, Grand Duchy of Luxembourg. Citibank Europe plc is registered in Ireland with company registration number 132781. It is regulated by the Central Bank of Ireland under the reference number C26553 and supervised by the European Central Bank. Its registered office is at 1 North Wall Quay, Dublin 1, Ireland.

In Jersey, this document is communicated by Citibank N.A., Jersey Branch which has its registered address at PO Box 104, 38 Esplanade, St Helier, Jersey JE4 8QB. Citibank N.A., Jersey Branch is regulated by the Jersey Financial Services Commission. Citibank N.A. Jersey Branch is a participant in the Jersey Bank Depositors Compensation Scheme. The Scheme offers protection for eligible deposits of up to £50,000. The maximum total amount of compensation is capped at £100,000,000 in any 5 year period. Full details of the Scheme and banking groups covered are available on the States of Jersey website www.gov.je/dcs, or on request.

Securities covered by this programme which are characterized as foreign investment funds subject to the Swiss Collective Investment Schemes Act of 23 June 2006 ("CISA") have not been submitted to or authorized by the Swiss Financial Supervisory Market Authority (FINMA) for distribution in and from Switzerland in accordance with the CISA. Accordingly, such securities may not be publicly offered or distributed in or from Switzerland, except according to an exemption granted under the CISA or the implementing ordinances or their interpretation by the FINMA. In addition, no publicity may be made for the securities in Switzerland.

This presentation is intended solely for the use of Citigroup and the client or prospective client to whom it has been delivered. It is not to be reproduced or distributed to any other person except to the client's professional advisers. While some information used in this document may have been obtained from sources believed to be reliable, Citigroup and its affiliates do not guarantee its accuracy or completeness and thus accept no liability for any direct or consequential losses arising from its use.

Citi, Citi and Arc Design and other marks used herein are service marks of Citigroup Inc. or its affiliates, used and registered throughout the world.

© 2021 Citigroup Inc. All rights reserved.

Private Banking for Global Citizens

